### MINUTES OF THE MEETING OF THE MICHIGAN STATE UNIVERSITY BOARD OF TRUSTEES

#### September 11, 2009

President Simon called the meeting of the Board of Trustees to order at 9:35 a.m. in the Board Room.

Trustees present: Dianne Byrum, Joel Ferguson, Melanie Foster, Colleen McNamara, Donald Nugent, Faylene Owen, George Perles, and Diann Woodard.

University officers present: President Simon, Provost Wilcox, Vice President Poston, Secretary Beekman, Vice President and General Counsel Noto, Vice Presidents Denbow, Gray, Groves, Hudzik, June, and Webster, Senior Advisor and Director Granberry Russell, and Acting Executive Director Cash. Faculty liaisons present: Harold Hughes, Mark Largent, Deborah Moriarty, and Mariam Sticklen. Student liaisons present: Kristy Currier, Kyle Dysarz and Rachel Naegele.

All actions taken were by unanimous vote of the Trustees present, unless otherwise noted.

- 1. On a motion by Trustee Foster, supported by Trustee Byrum, the **BOARD VOTED to approve** the agenda.
- 2. On a motion by Trustee Woodard, supported by Trustee Owen, the **BOARD VOTED to approve** the minutes of the Board meeting of June 19, 2009.
- 3. President's Report
  - A. Welcome Back Students

President Simon said campus activity had increased greatly over the past few days. She noted that she was able to meet some students and parents as the students moved in on August 30, and she encouraged everyone to welcome the new and returning students to campus.

B. MSU Surplus Store and Recycling Center Grand Opening

President Simon asked Vice President Poston to comment on the MSU Surplus Store and Recycling Center Grand Opening.

Vice President Poston said that the grand opening on September 10, 2009 was well attended. He thanked President Simon and Trustee Foster for their participation. He noted that there is a tremendous amount of excitement across campus and in the community for the facility.

#### C. U.S. News Rankings Mention Four "Stellar" MSU Programs

President Simon said that four MSU programs that are "linked to student success" according to U.S. News & World Report were listed among the magazine's "Programs to Look For" in its newest rankings of America's best colleges. The magazine's 2010 edition recognizes MSU's residential colleges, or learning communities; undergraduate research/creative projects; service learning; and study abroad programs as "stellar examples" of programs that help students succeed.

#### E. Coaches for Kids

President Simon noted that she had the opportunity to be on the Tim Staudt program to promote the Coaches for Kids event on September 13, 2009. The MSU Marching Band and Sparrow Health System partnered to raise money for this important cause. This is just one of the many important collaborations between MSU and the Sparrow Health System.

#### F. September 11, 2001

President Simon stated that today marked the eighth anniversary of a very tragic event for the world. She asked that a moment of silence be observed.

#### 4. There was no Public Participation on Issues Germane to the Agenda

#### 5. Personnel Actions

Provost Kim Wilcox presented the following personnel actions:

Hotchkiss, Joseph H., AY—Professor, School of Packaging, \$150,000, with Tenure, effective October 1, 2009.

Weldt Basson, Helene C., AY—Associate Professor, Department of Spanish and Portuguese, \$80,000, with Tenure, effective August 16, 2009.

Pollet, Joshua M., AY—Associate Professor, Department of Finance, \$210,000, with Tenure, effective August 16, 2009.

Brockey, Liam M., AY—Associate Professor, Department of History, \$80,000, with Tenure, effective August 16, 2009.

Chandra, Siddharth, AN—Professor, Asian Studies Center; James Madison College, \$135,000, with Tenure, effective August 16, 2009.

Trustee Ferguson **moved to approve** the recommendations, with support from Trustee Foster.

#### THE BOARD VOTED to approve the recommendations.

President Simon presented the following personnel actions:

Comley, Richard B., AN—Head Coach—Hockey, Intercollegiate Athletics, Subject to Contract, effective July 1, 2012 to June 30, 2013.

Izzo, Thomas, AN—Head Coach—Basketball, Intercollegiate Athletics, Subject to Contract, effective January 1, 2014 to December 31, 2016.

Rakan, Susan M., (Suzy Merchant), AN—Head Coach—Women's Basketball, Intercollegiate Athletics, Subject to Contract, effective July 1, 2013 to June 30, 2014.

Trustee Nugent **moved to approve** the recommendations, with support from Trustee Owen.

Mark Hollis, Director of Intercollegiate Athletics, said the Department of Intercollegiate Athletics is looking forward to a long-term relationship with the coaches. He noted that the coaches represent the best of Team MSU and he is thankful to have them as part of the Spartan family.

#### THE BOARD VOTED to approve the recommendations.

President Simon presented the following personnel action:

Hollis, Mark J., AN—Director of Intercollegiate Athletics, Subject to Contract, effective January 1, 2014 to December 31, 2016.

Trustee Ferguson **moved to approve** the recommendation, with support from Trustee Nugent.

THE BOARD VOTED to approve the recommendation.

#### 6. Gifts, Grants, and Contracts

Vice President Gray presented the Gifts, Grants, and Contracts Report for the period June 6, 2009 through August 31, 2009. The total value for this period is \$132,861,959.

Trustee Foster **moved to approve** the report, supported by Trustee Owen.

THE BOARD VOTED to approve the Gifts, Grants, and Contracts Report.

Vice President Gray introduced Dr. Richard Lenski, Hannah Distinguished Professor in the College of Natural Science. Dr. Lenski discussed his research on evolution in action. (Appendix A)

#### 7. Finance Committee

Trustee Owen presented the Trustee Finance Committee Report and recommendations.

#### A. Investment Update

Trustee Owen asked Glen Klein, Director of Investments and Financial Management, to give an update on the status of MSU's common investment fund.

Mr. Klein said that MSU's common investment fund, which is composed of university endowments, approximated roughly \$1.1 billion as of June 30, 2009. Over the past decade, MSU has built a well diversified portfolio designed to optimize returns while controlling risks. This approach has given MSU superior long-term returns and has helped it weather this recent market crisis. MSU has used this opportunity to take advantage of some investment opportunities, primarily in the distressed debt areas. Managers have been put in place and MSU is seeing some positive returns on those investments. MSU is also using this investment period to invest with top-tier private equity investment managers that were previously closed to new investors.

For the year ended June 30, 2009, MSU's common investment fund had a return of -18 percent. That compares to the S&P 500 index, which lost 26.2 percent. Over the ten year period ended June 30, 2009, MSU's common investment fund returned 7 percent annually compared to the S&P 500, which lost 2.2 percent annually. That places MSU in the top 10 percent among Cambridge Associates' clients. MSU's portfolio has performed well during this

economic downturn. It is properly positioned for both the short and long term.

#### B. Orion Capital Manager

It was recommended that the Board of Trustees select Orion Capital Managers as an investment manager.

Trustee Owen **moved to approve** the recommendation, with support from Trustee Nugent.

#### THE BOARD VOTED to approve the recommendation.

C. Authorization to Plan—Residential and Hospitality Services—Dining Master Plan

It was recommended that the Board of Trustees authorize the administration to plan for the project entitled Residential and Hospitality Services—Dining Master Plan.

Trustee Owen **moved to approve** the recommendation, with support from Trustee Foster.

Vennie Gore, Assistant Vice President for Residential and Hospitality Services (RHS), thanked Vice President Poston for his leadership and guidance through this planning process. He noted that two facilities reflecting new food service concepts have opened in the MSU Union in the past 90 days. The Riverwalk Café also opened. The purchasing of locally grown Michigan products continues to be a priority. To help facilitate academic collaborations, RHS has been working with the student organic farm. MSU is the only campus in the country that has student farmers organically produce food for use in the residence halls.

#### THE BOARD VOTED to approve the recommendation.

D. Project Approval—Authorization to Proceed—Anthony Hall—Alterations to Rooms 3200 and 3211

It was recommended that the Board of Trustees authorize the Administration to proceed with the project entitled Anthony Hall—Alterations to Rooms 3200 and 3211 and to approve a budget of \$2,500,000.

Trustee Owen **moved to approve** the recommendation, with support from Trustee Nugent.

#### THE BOARD VOTED to approve the recommendation

E. Project Approval—Authorization to Proceed—Giltner Hall—Alterations to Suites 31 and 32

It was recommended that the Board of Trustees authorize the Administration to proceed with the project entitled Giltner Hall Alterations to Suites 31 and 32 and to approve a budget of \$1,000,000.

Trustee Owen **moved to approve** the recommendation, with support from Trustee Perles.

THE BOARD VOTED to approve the recommendation.

F. Bid and Contract Award—Food Stores—Alterations to Freezer Walls

It was recommended that the Board of Trustees award a contract in the amount of \$2,301,274 to Nielsen Commercial Construction Company for the project entitled Food Stores—Alterations to Freezer Walls.

Trustee Owen **moved to approve** the recommendation, with support from Trustee Nugent.

THE BOARD VOTED to approve the recommendation.

8. Policy Committee

Trustee McNamara presented the Trustee Policy Committee Report and recommendations.

A. Fall 2009 Preliminary Enrollment Report

Provost Wilcox presented the Fall 2009 Preliminary Enrollment Report. (Appendix B)

B. Fall Welcome 2009

Dr. Doug Estry, Associate Provost and Dean of Undergraduate Education, presented the Fall Welcome 2009 Report. (Appendix C)

C. Notice of Intent to Negotiate Publishing Contracts

Pursuant to State law, the Chair of the Policy Committee gave public notice to the Board of the University's intent to negotiate a contract with Dr. Helen Veit regarding a publication by the MSU Press. Dr. Veit is a faculty member in the Department of History and in Lyman Briggs College.

Pursuant to State law, the Chair of the Policy Committee gave public notice to the Board of the University's intent to negotiate a contract with Dr. Nancy Bunge regarding a publication by the MSU Press. Dr. Bunge is a faculty member in the Department of Writing, Rhetoric and American Cultures.

Pursuant to State law, the Chair of the Policy Committee gave public notice to the Board of the University's intent to negotiate a contract with Dr. Georgina Montgomery regarding a publication by the MSU Press. Dr. Montgomery is a faculty member in the Department of History and in Lyman Briggs College.

Pursuant to State law, the Chair of the Policy Committee gave public notice to the Board of the University's intent to negotiate a contract with Dr. Igor Vojnovic regarding a publication by the MSU Press. Dr. Vojnovic is a faculty member in the Department of Geography.

#### D. Approval of Contract Terms

It was recommended to the Board of Trustees that it approve the execution of a publishing contract with Dr. Ionel Ciugulea and Dr. Richard Triemer, consistent with earlier public notice given at a Board meeting and with the "Publishing Contract Term Sheet" presented to the Board. (Appendix D)

It was recommended to the Board of Trustees that it approve the execution of a publishing contract with Dr. Linda Kalof, consistent with earlier public notice given at a Board meeting and with the "Publishing Contract Term Sheet" presented to the Board. (Appendix E)

It was recommended to the Board of Trustees that it approve the amendment of a contract with AFID Therapeutics, Inc., consistent with earlier public notice given at a Board meeting and with the "First Amended Contract Term Sheet" presented to the Board. (Appendix F) Trustee McNamara **moved to approve** the recommendations, with support from Trustee Owen.

#### THE BOARD VOTED to approve the recommendations.

#### 9. Compensation Committee

Trustee Nugent said that there was no official report, but that at the Board of Trustees Retreat, the committee did an appraisal of the President's performance. She received an excellent evaluation.

#### 10. Trustee Comments

Trustee Ferguson stated that he was looking forward to September 17 and the grand opening of the MSU College of Osteopathic Medicine facility and the Detroit Medical Center in Detroit.

Trustee Nugent said he wanted to be clear that the Board believes that adequate funding is needed for agriculture research and Extension Services funding.

Trustee Byrum said that the faculty liaison committee met and discussed many important topics, including the 2009 Fall Welcome. It is good to be back on campus for the new academic year.

Trustee Owen invited everyone to the Hoophouse Gala on September 20, 2009. The event is in support of the student organic farm.

Trustee Woodard said that she had a productive meeting with the student liaison committee. Its members hope to continue to be a resource to MSU and hope to be proactive regarding campus issues. Trustee Woodard noted that she was very pleased with the new Fall Welcome and its activities.

Trustee Foster said it was great to have everyone back for a new academic year.

#### 11. Public Participation on Other Issues

#### A. LaborFest 2009

Ms. Deb Bittner, President of the Clerical Technical Union (CTU), thanked MSU for partnering with the campus labor unions for the LaborFest 2009 celebration. The event was part of the City of Lansing's sesquicentennial activities. The CTU appreciates the many ways that MSU works to advance the region. It is an honor

for the CTU members to serve as ambassadors for the University. The coalition of labor organizations at MSU joined local laborers in presenting hands-on exhibits and displays for children.

Ms. Bittner thanked President Simon, Secretary Beekman, and Acting Executive Director Cash for assisting with the MSU activity guides and providing many items for the families.

#### B. LaborFest 2009

Mr. Wayne Cass, Chair of the Coalition of Labor Organizations, said that he appreciated the support and opportunity to be an ambassador of MSU to increase community awareness of MSU programs. Mr. Cass thanked Ms. Bittner for coordinating the event.

#### C. Chicano/Latino Studies (CLS)

Ms. Ruth Verdin, MSU student in the Residential College of Arts and Humanities and the Chicano/Latino Studies program, said that the CLS fellows program allowed her to adjust to campus when she arrived as a freshman. The resources available through CLS are important to all students. Ms. Verdin stated that Dr. Sheila Contreras, Director of CLS, has removed the core faculty and graduate and undergraduate students from the office. Ms. Verdin stated that Dr. Contreras has dismissed student concerns. The climate of CLS has turned to one that is unwelcoming for all students wanting to be involved.

#### D. Chicano/Latino Studies (CLS)

Ms. Sara Vitale, MSU student, said her experience with the CLS program has been uncomfortable. Ms. Vitale stated that when Dr. Contreras became the director of CLS, she forced undergraduate and graduate students and core faculty from the program. Ms. Vitale said that student voices have been silenced with regard to shaping the future of the program. Ms. Vitale said that Dr. Marietta Baba, Dean of Social Science, chose a committee to investigate student concerns and indicated that she would act on the recommendations of the committee. Ms. Vitale said the committee returned results that overwhelmingly supported the student concerns and recommended that Dr. Contreras be removed as director. Ms. Vitale said that she hoped that future CLS students would not have the same experience.

#### E. Chicano/Latino Studies (CLS)

Ms. Crystal Cuevas, MSU student, said the CLS program has struggled for a space and budget on campus. Ms. Cuevas asked that the Board uphold the process that students have participated in and support the students.

#### F. Chicano/Latino Studies (CLS)

Mr. Jose Moreno, MSU graduate student, said that Dean Baba established a task force to investigate CLS issues CLS and CLS's director, Dr. Contreras. Dean Baba made the recommendation that Dr. Contreras not be removed as director. Mr. Moreno is concerned that there will be negative effects for those core faculty and students who spoke out against Dr. Contreras. Mr. Moreno said that power should be given back to the core faculty and graduate students have the expertise and commitment to the CLS program.

#### G. Chicano/Latino Studies (CLS)

Dr. Theresa Melendez, Associate Professor of English and former Director of CLS, said the Chicano/Latino community has a long history of activism. The current CLS program is one that is for the students, by the students, and of the students. The students created it and helped to put it together. Dr. Melendez said she was proud of the proactive students, both at the undergraduate and graduate levels. Dr. Melendez stated that Dean Baba allowed the students to follow a process and then did not support the committee recommendation as she said she would. She urged the Board to listen to the complaints of the students.

#### 12. Request to Adjourn

On a motion by Trustee Ferguson, supported by Trustee Nugent, **THE BOARD VOTED to adjourn** at 11:40 a.m.

Respectfully submitted,

William R. Beekman

Secretary of the Board of Trustees

Sellmen

#### RESEARCH PRESENTATION

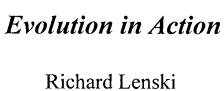
TO THE MSU BOARD OF TRUSTEES

**SEPTEMBER 11, 2009** 

#### DR. RICHARD LENSKI

COLLEGE OF NATURAL SCIENCE

Facilitated by the Office of the Vice President for Research and Graduate Studies







#### How can we study evolution?

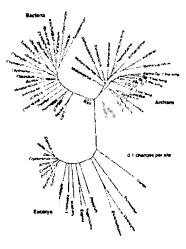
#### 1. Fossils



3. Evolution in Action



2. DNA & Tree of Life



#### Advantages of bacteria for evolution in action

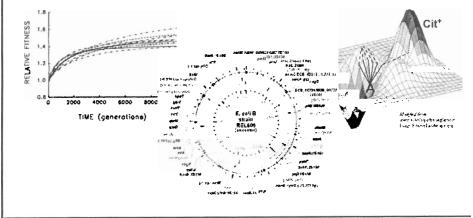
- · Fast generations.
- Large populations.
- E. coli well studied.
- Frozen "fossil record" → revivify and compete evolved cells against their own ancestors → time travel!
- Practical significance as agents of disease and in biotechnology.





#### A quick look at a long-term evolution experiment

- Twelve populations started 1988, now near 50,000 generations.
- How much improvement, and how fast? How many mutations responsible for their improvement? How repeatable are these changes? How do new functions evolve?



#### Why should we care about evolution?

- 1. What's more fascinating than the process that produced the diversity of life?
  - "There is grandeur in this view of life [that] from so simple a beginning endless forms most beautiful and most wonderful have been, and are being, evolved." Charles Darwin, 1859
  - On-going controversy reflecting *confusion* between science and religion.
  - MSU's Rob Pennock, a philosopher of science, was expert witnesses at 2005
     Dover, Pa., trial that rejected constitutionality of anti-science alternatives to evolution in public-school science classes.

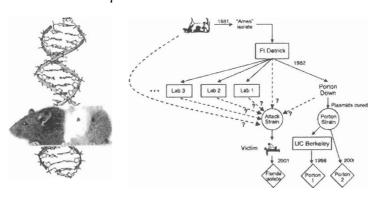






#### 2. Evolution underlies all biology, including biomedical sciences.

- Tree of Life allows one to *identify homologies* in DNA, and thus infer gene functions in humans from animal models.
- Evolutionary methods used to *trace source of pathogens*: new flu viruses (H1N1), food-associated outbreaks (*E. coli* O157:H7), and anthrax used in post-9/11 bioterrorism attacks.



#### 3. Evolutionary principles can be applied to engineering.

- "Natural selection ... will occur whenever and wherever three conditions are met: replication ... mutation ... competition." — Daniel Dennett
- Evolution can be harnessed to produce useful functions in software, robotics and other realms of engineering.
- Biology from evolution and animal behavior to genetics and neurosciences –
  offers a deep toolbox of principles and processes that can inform computer
  science and engineering in the decades ahead.
- We've formed an interdisciplinary team to pursue this bold opportunity.



#### BEACON

#### An NSF Center\* for the Study of Evolution in Action

\*We're in Final 11 of 400+ applications still competing for 5-6 new centers ...

#### Successful Spartans!







← Paul Turner Assoc. Prof. at Yale University

Valeria Souza →
Prof. at UNAM
(Mexico City)

← Zachary Blount
MSU grad student
extraordinaire

Charles Ofria → MSU Assoc. Prof. in Comp. Sci.







September 8, 2009

**MEMORANDUM** 

TO: Board of Trustees Policy Committee

FROM: Kim Wilcox, Provost

SUBJECT: Fall, 2009 Preliminary Enrollment Report

Enclosed is the preliminary Fall 2009 Enrollment Report. These data reflect university enrollments as of September 8, 2009. In the context of long-term planning, MSU's enrollment objective is to remain stable over time. While increases or decreases can be managed in any given year, long-term stability at approximately 46,600 students served through the East Lansing campus is essential to maintain the appropriate balance across academic programs, staff numbers, support functions, and facilities.

This year, estimated total university enrollment is 47,100, an increase of 450 students over the previous year. Of the total increase, approximately 415 students reflect a growth in the returning population. This increase is counter to expectations given the prolonged period of economic adversity. Nevertheless, it does demonstrate the value that students and their families place on globally competitive education at MSU and the relative strength of our financial aid.



OFFICE OF THE PROVOST

Michigan State University Administration Building East Lansing, Michigan 48824-1046

FAX: 517/355-9601

New graduate and graduate professional enrollment increased by 154 students, largely attributable to medical programs in Southeastern Michigan. New undergraduates reflect an effort to stabilize enrollment within this category at no more than 7,050 to 7,200. Accordingly, the total number of new students decreased from the previous year by 119 students. Within the entering class, enrollment of students of color totaled 19.6 percent, a five year high. In sum, new enrollments contribute a net increase of 35 students.

The official enrollment count will occur the evening of September 28. I would be happy to respond to any questions you might have.

#### Enclosure

C: Board of Trustees Finance Committee President Simon Mr. Beekman

Mr. Noto

Dr. Poston

#### PRELIMINARY ENROLLMENT INFORMATION Fall 2009

	T	OTAL UNIVERS	SITY
	2008	2009	
	Actuals	Preliminary	Difference
Total	46,648	47,100	452
All Returning	35,578	35,995	417
All New	11,070	11,105	35

	NEW UNDERGRADUATES											
	Maximum Target	Fall 2008	Fall 2009	Year to Year Difference								
Transfer	1,400	1,473	1,480	7								
First Time	7,200	7,337	7,215	-122								
Summer	45	49	45	-4								
Total	8,645	8,859	8,740	-119								

#### MICHIGAN STATE UNIVERSITY Preliminary Enrollment Report for the Board of Trustees September 8, 2009

Fall enrollment figures are preliminary at this time. The official count will occur at the quarter of semester point on the evening of September 28, 2009. The following represent our best current estimates. This year's enrollment is expected to be within the range of 47,100, plus or minus 100 students. A final report will be circulated after the quarter of semester statistics are known.

#### **Entering Class**

- Demand for admission to MSU remains strong. A total of 25,392 applications were received this year, resulting in an entering first time Fall class of approximately 7,215. Summer first time admits total approximately 45 students.
- Grade points and test scores are similar to the last four entering classes. The high school GPA 25<sup>th</sup> to 75<sup>th</sup> percentile range is 3.4 to 3.8. The ACT 25<sup>th</sup> to 75<sup>th</sup> percentile range is 23 to 27.
- New College Achievement Admissions Program (CAAP) enrollment totals approximately 705 students. The program comprises about 9.7 percent of the entering class.
- Total Honors College enrollment is estimated at about 2,680. First time Honors College enrollment is estimated at 490 students. The Academic Scholars Program is enrolling approximately 200 new students this year. Together the first time Honors and Academic Scholars programs comprise 9.5 percent of the entering class.
- Michigan enrollments for the entering class total approximately 79 percent.
- New transfer enrollment of approximately 1,480 students is up slightly from the previous year.
- The MSU entering class and transfer enrollment total approximately 8,740 students, a slight decrease from the prior year.

#### Undergraduate and Graduate Students

- The proportion of female students to total undergraduate enrollment is expected to be approximately 52.3 percent.
- The resident proportion of total undergraduates is approximately 85 percent.

#### Preliminary Enrollment Report Page 2.

- Total undergraduate enrollment is estimated to be 36,400, comparable with the previous year.
- At the graduate level, there are approximately 1,790 new master's and doctoral students. This is an increase from previous years.
- New graduate-professional enrollment totals approximately 575 students, which is consistent with the enrollment plan for the medical schools.
- Total graduate enrollment, including graduate professional students, is expected to approximate 10,700 students, almost 289 students greater than the previous year's total of 10,311.

#### <u>University</u>

- This year's undergraduate entering class is expected to include 1,290 students of color, approximately 19.6 percent of the domestic total. The percentage has ranged from 17 to 21 in the past 10 years.
- Total university enrollment for students of color is estimated at 7,500 students or 17.8 percent of the domestic student body total.
- The enrollment mix between undergraduate, graduate and graduate professional students is expected to be 77.3 percent, 18.5 percent, and 4.2 percent, respectively.
- It is anticipated that the colleges of Social Science, Natural Science and the Broad College of Business will have the largest enrollments as of the official enrollment count date.
- The MSU College of Law new fall enrollment (full and part time) totals 288 students. Total enrollment is projected at 961 students, a slight decrease of approximately 3 students from the previous year's total of 964.

Final enrollment data will be provided following the official count at the end of September.

#### **TABLE OF CONTENTS**

- 2. Table of Contents
- 3. Fall Semester Enrollment Trend
- 4. Fall Semester Enrollment Trend (With MSU College of Law)
- 5. Entering Class Enrollment Mix
- 6. First Time Undergraduate Apps, Admits and Enrollments
- 7. First time Undergraduate Academic Profile
- 8. First time Undergraduate Academic Profile
   Lower Quartile
- 9. New CAAP as a Percentage of Entering Class
- 10. Honors College Fall Semester Enrollment
- 11. Transfer Students Source of Enrollments
- 12. Undergraduate Enrollment Mix
- 13. New Graduate Enrollment by Geographic Residency
- 14. New Graduate Professional Enrollment by Geographic Residency

- 15. New Graduate Professional Enrollment by Geographic Residency (With MSU College of Law )
- 16. Graduate Enrollment Mix
- 17. Graduate Professional Enrollment Mix
- 18. Graduate Professional Enrollment Mix (With MSU College of Law)
- 19. Entering Class by Ethnic Groups
- 20. Total Enrollment of Ethnic Groups
- 21. Total Enrollment of Ethnic Groups (With MSU College of Law)
- 22. Enrollment Mix
- 23. Enrollment Mix (With MSU College of Law)
- 24. MSU College of Law Full Time
  Applications, Admits, Enrollments and
  Entering Class Profile
- 25. MSU College of Law Part Time
  Applications, Admits, Enrollments and
  Entering Class Profile
- 26. MSU College of Law Total Enrollments

## FALL SEMESTER TOTAL ENROLLMENT TREND

Fall 1998	43,189
Fall 1999	43,038
Fall 2000	43,366
Fall 2001	44,227
Fall 2002	44,937
Fall 2003	44,542
Fall 2004	44,836
Fall 2005	45,166
Fall 2006	45,520
Fall 2007	46,045
Fall 2008	46,648
Fall 2009*	47,100

## FALL SEMESTER TOTAL ENROLLMENT TREND (WITH MSU COLLEGE OF LAW)\*\*

Fall 1998	43,189
Fall 1999	43,734
Fall 2000	44,070
Fall 2001	45,007
Fall 2002	45,756
Fall 2003	45,550
Fall 2004	45,930
Fall 2005	46,209
Fall 2006	46,454
Fall 2007	47,039
Fall 2008	47,612
Fall 2009*	48,061

## FIRST TIME UNDERGRADUATE APPS, ADMITS AND ENROLLMENTS

	1999	2000	2001	2002	2003	2004	2005	2006	2007	2008	2009*
Apps	22,623	22,709	24,246	25,210	24,973	21,834	21,844	23,247	24,436	25,589	25,392
Admits	16,084	15,643	15,812	16,977	17,690	17,343	16,686	17,046	18,040	17,919	18,404
Enrollments	6,528	6,824	6,767	6,886	6,849	7,362	7,266	7,210	7,318	7,337	7,215
Entering Class	6,574	6,873	6,810	6,949	6,905	7,412	7,314	7,256	7,373	7,378	7,260
Admit Ratio	71.1%	68.9%	65.2%	67.3%	70.8%	79.4%	76.4%	73.3%	73.8%	70.0%	72.5%
Yield	40.6%	43.6%	42.8%	40.6%	38.7%	42.4%	43.5%	42.3%	40.6%	40.9%	39.2%

Note that MSU's application changed in Fall 2004 to include a required personal statement

<u>Enrollments</u> do not include Summer First time Undergraduates

\*Preliminary

## **ENTERING CLASS ENROLLMENT MIX**

	Fall	Fall									
	1999	2000	2001	2002	2003	2004	2005	2006	2007	2008	2009*
	0.750	0.054	0.005	0.004	0.004	4.400	4.405			4 4 4 7	• • • •
Female	3,759	3,854	3,885	3,964	3,961	4,108	4,185	4,107	4,111	4,117	3,890
%	57.2%	56.1%	57.0%	57.0%	57.4%	55.4%	57.2%	56.6%	55.8%	55.8%	53.6%
Non-Michigan	573	625	714	802	848	822	883	1,075	1,202	1,409	1,520
%	8.7%	9.1%	10.5%	11.5%	12.3%	11.1%	12.1%	14.8%	16.3%	19.1%	20.9%
<b>Entering Class</b>											
Total	6,574	6,873	6,810	6,949	6,905	7,412	7,314	7,256	7,373	7,378	7,260

**Entering Class** includes Summer First Time Undergraduates

## FIRST TIME UNDERGRADUATE ACADEMIC PROFILE

												% 10 Yr
GPA	1999	2000	2001	2002	2003	2004	2005	2006	2007	2008	2009*	Chg
Mean (average)	3.44	3.48	3.52	3.55	3.58	3.55	3.58	3.61	3.59	3.61	3.60	4.7%
Q3 (75th percentile)	3.72	3.75	3.78	3.79	3.83	3.80	3.82	3.84	3.83	3.85	3.85	3.5%
Median (50th percentile)	3.46	3.50	3.54	3.58	3.61	3.56	3.60	3.63	3.62	3.64	3.64	5.2%
Q1 (25th percentile)	3.19	3.24	3.31	3.35	3.39	3.33	3.39	3.43	3.41	3.44	3.40	6.6%
SAT COMBINED												
Mean (average)	1,110	1,123	1,132	1,131	1,146	1,135	1,146	1,152	1,131	1,144	1,144	3.1%
Q3 (75th percentile)	1,220	1,230	1,240	1,240	1,260	1,240	1,260	1,270	1,240	1,260	1,240	1.6%
Median (50th percentile)	1,110	1,130	1,130	1,130	1,150	1,130	1,150	1,150	1,130	1,130	1,140	2.7%
Q1 (25th percentile)	990	1,020	1,030	1,020	1,040	1,030	1,030	1,040	1,020	1,030	1,030	4.0%
ACT COMPOSITE												
Mean (average)	23.7	23.9	24.0	24.2	24.5	24.3	24.4	24.6	24.9	24.8	24.9	5.1%
Q3 (75th percentile)	26	26	27	27	27	27	27	27	27	27.0	27.0	3.8%
Median (50th percentile)	24	24	24	24	25	24	24	25	25	25.0	25.0	4.2%
Q1 (25th percentile)	21	21	22	22	22	22	22	22	23	23.0	23.0	9.5%

<sup>\*</sup>Preliminary

## FIRST TIME UNDERGRADUATE ACADEMIC PROFILE – LOWER QUARTILE

												% 10
	1999	2000	2001	2002	2003	2004	2005	2006	2007	2008	2009*	Yr Chg
GRADE-POINT-												
AVERAGE												
25th percentile	3.19	3.24	3.31	3.35	3.39	3.33	3.39	3.43	3.44	3.44	3.40	6.6%
10th percentile	2.98	3.01	3.08	3.09	3.15	3.12	3.14	3.18	3.20	3.19	3.14	5.4%
5th percentile	2.83	2.85	2.91	2.90	2.95	2.96	2.95	2.98	3.00	2.98	2.95	4.2%
ACT COMPOSITE												
25th percentile	21	21	22	22	22	22	22	22	23	23	23	9.5%
10th percentile	19	19	19	19	19	19	20	20	21	20	20	5.3%
5th percentile	17	18	18	18	18	18	18	18	19	18	18	5.9%

## NEW CAAP AS A PERCENTAGE OF ENTERING CLASS

	1999	2000	2001	2002	2003	2004	2005	2006	2007	2008	2009*
CAAP	350	336	425	474	482	536	624	574	625	679	705
ENTERING CLASS	6,574	6,873	6,810	6,949	6,905	7,412	7,314	7,256	7,373	7,378	7,260
% CAAP	5.3%	4.9%	6.2%	6.8%	7.0%	7.2%	8.5%	7.9%	8.5%	9.2%	9.7%

#### HONORS COLLEGE FALL SEMESTER ENROLLMENT

	1999	2000	2001	2002	2003	2004	2005	2006	2007	2008	2009*
New Honors % Entering Class	383 5.8%	422 6.1%	489 7.2%	431 6.2%	491 7.1%	447 6.0%	477 6.5%	491 6.8%	465 6.3%	499 6.8%	490 6.7%
Total Honors	1,838	2,059	2,286	2,398	2,574	2,699	2,662	2,669	2,683	2,770	2,680
% Undergraduate	5.4%	6.0%	6.6%	6.8%	7.4%	7.6%	7.5%	7.5%	7.4%	7.6%	7.4%
New Academic Scholars % Entering Class			119 1.7%	175 2.5%	215 3.1%	216 2.9%	196 2.7%	209 2.9%	233 3.2%	192 2.6%	200 2.8%
Entering Class Undergraduate	6,574 33.966	6,873 34,342	6,810 34,874	6,949 35,197	6,905 34,853	7,412 35,408	7,314 35,650	7,256 35,821	7,373 36,072	7,378 36,337	7,260 36,400

## TRANSFER STUDENTS SOURCE OF ENROLLMENTS

	1999	2000	2001	2002	2003	2004	2005	2006	2007	2008	2009*
Two Year Institutions Four Year	1,046	1,013	1,049	932	955	949	904	865	834	846	830
Institutions	757	753	825	700	690	733	607	615	567	627	650
Total	1,803	1,766	1,874	1,632	1,645	1,682	1,511	1,480	1,401	1,473	1,480
% Two Year	58.0%	57.4%	56.0%	57.1%	58.1%	56.4%	59.8%	58.4%	59.5%	57.4%	56.1%

## UNDERGRADUATE ENROLLMENT MIX

		Fall	Fall	Fall	Fall	Fall	Fall	Fall	Fall	Fall	Fall	Fall
		1999	2000	2001	2002	2003	2004	2005	2006	2007	2008	2009*
	Female	18,113	18,258	18,631	18,776	18,664	18,796	19,118	19,264	19,205	19,264	19,050
	%	53.3%	53.2%	53.4%	53.3%	53.6%	53.1%	53.6%	53.8%	53.2%	53.0%	52.3%
No	n-Michigan	2,846	2,930	3,010	3,192	3,392	3,557	3,731	4,014	4,452	5,110	5,580
	%	8.4%	8.5%	8.6%	9.1%	9.7%	10.0%	10.5%	11.2%	12.3%	14.1%	15.3%
Un	dergraduate	<b>;</b>										
	Total	33,966	34,342	34,874	35,197	34,853	35,408	35,678	35,821	36,072	36,337	36,400

#### NEW GRADUATE ENROLLMENT BY GEOGRAPHIC RESIDENCY

	1999	2000	2001	2002	2003	2004	2005	2006	2007	2008	2009*
In State	819	810	781	836	813	707	798	886	848	878	835
Non-Michigan	719	739	783	854	793	803	825	792	786	859	955
Total	1,538	1,549	1,564	1,690	1,606	1,510	1,623	1,678	1,634	1,737	1,790
	<b>50.0</b> %	50.0%	40.00/	40 50/	<b>50.0</b> 0/	40.00/	40.00/	<b>50.0</b> 0/	<b>54</b> 00/	EO E0/	40.00/
In State	53.3%	52.3%	49.9%	49.5%	50.6%	46.8%	49.2%	52.8%	51.9%	50.5%	46.6%
Non-Michigan	46.7%	47.7%	50.1%	50.5%	49.4%	53.2%	50.8%	47.2%	48.1%	49.5%	53.4%
Total	100.0%	100.0%	100.0%	100.0%	100.0%	100.0%	100.0%	100.0%	100.0%	100.0%	100.0%

Note: Data prior to 2009 includes correction to data originally displayed in reports.

#### 

## **NEW GRADUATE PROFESSIONAL ENROLLMENT BY GEOGRAPHIC** RESIDENCY

	1999	2000	2001	2002	2003	2004	2005	2006	2007	2008	*6005
In State	281	289	280	295	293	300	361	346	372	389	480
Non-Michigan	51	51	47	55	64	70	59	74	104	85	98
Total	332	340	327	350	357	370	420	420	476	474	575
In State	84.6%	85.0%	85.6%	84.3%	82.1%	81.1%	%0.98	82.4%	78.2%	82.1%	83.5%
Non-Michigan	15.4%	15.0%	14.4%	15.7%	17.9%	18.9%	14.0%	17.6%	21.8%	17.9%	16.5%
Total	100.0%	100.0% 100.0% 100.0%	100.0%	100.0%	100.0%	100.0%	100.0%	100.0%	100.0%	100.0%	100.0%

#### 

# **NEW GRADUATE PROFESSIONAL ENROLLMENT BY GEOGRAPHIC** RESIDENCY

(WITH MSU COLLEGE OF LAW)

	1999^	2000	2001^	2002^	2003^	2004^	2005^	2006^	2007^	2008	2009^*	
In State	452	467	485	460	554	521	530	518	809	546	630	
Non-Michigan	93	109	92	186	179	181	170	171	260	217	230	
Total	545	929	211	646	733	702	200	689	868	763	860	
In State	82.9%	81.1%	84.1%	71.2%	75.6%	74.2%	75.7%	75.2%	%0.02	71.6%	73.3%	
Non-Michigan	17.1%	18.9%	15.9%	28.8%	24.4%	25.8%	24.3%	24.8%	30.0%	28.4%	26.7%	
Total	100.0%	100.0% 100.0%	100.0%	100.0%	100.0%	100.0%	100.0%	100.0% 100.0% 100.0%	100.0%	100.0%	100.0%	

#### GRADUATE ENROLLMENT MIX

	Fall										
	1999	2000	2001	2002	2003	2004	2005	2006	2007	2008	2009*
Female	4,167	4,213	4,392	4,578	4,614	4,490	4,552	4,575	4,617	4,795	4,920
%	53.9%	55.0%	55.1%	54.8%	55.5%	55.8%	56.9%	56.5%	55.9%	56.5%	56.5%
Non-Michigan	3,444	3,443	3,574	3,799	3,869	3,796	3,769	3,980	4,149	4,206	4,315
%	44.5%	45.0%	44.8%	45.5%	46.6%	47.2%	47.1%	49.1%	50.2%	49.5%	49.5%
Graduate											
Total	7,732	7,657	7,975	8,349	8,309	8,040	7,996	8,099	8,265	8,489	8,710

# GRADUATE PROFESSIONAL ENROLLMENT MIX

	Fall	Fall 2000	Fall	Fall 2002	Fall 2003	Fall 2004	Fall 2005	Fall 2006	Fall 2007	Fall 2008	Fall 2009*
Female	789	810	855	857	871	885	919	986	1,034	1,070	1,140
%	%6.85		59.3% 62.0%	61.6%	63.1%	63.8%	61.6%	61.6%	%5.09	28.7%	57.3%
Non-Michigan	182	186	185	200	211	223	238	260	312	321	345
%	13.6%	13.6% 13.6% 13.4%	13.4%	14.4%	15.3%	16.1%	16.1% 16.0% 16.3%	16.3%	18.3%	17.6%	17.3%
Graduate Professional Total	1,340	1,367	1,378	1,391	1,380	1,388	1,492	1,340 1,367 1,378 1,391 1,380 1,388 1,492 1,600	1,708	1,822	1,990

## GRADUATE PROFESSIONAL ENROLLMENT MIX (WITH MSU COLLEGE OF LAW)

	Fall										
	1999^	2000^	2001^	2002^	2003^	2004^	2005^	2006^	2007^	2008^	2009^*
Female	1,064	1,111	1,199	1,220	1,312	1,369	1,389	1403	1,454	1,450	1,517
%	52.3%	53.6%	55.6%	55.2%	54.9%	55.2%	54.8%	55.4%	53.8%	52.0%	51.4%
Non-Michigan	340	329	354	427	503	590	610	594	714	723	759
%	16.7%	15.9%	16.4%	19.3%	21.1%	23.8%	24.1%	23.4%	26.4%	26.0%	25.7%
Graduate											
Professional Total	2,036	2,071	2,158	2,210	2,388	2,482	2,535	2,534	2,702	2,786	2,951

### **ENTERING CLASS BY ETHNIC GROUPS**

	1999	2000	2001	2002	2003	2004	2005	2006	2007	2008	2009*
African American	691	711	687	707	649	651	701	639	618	584	625
Asian/Pacific Island	318	402	400	426	393	386	409	433	350	373	400
Chicano/Oth Hispanic	190	183	224	244	216	206	225	228	228	208	215
Native American	49	45	66	57	45	48	52	46	52	39	50
Total Students of Color	1,248	1,341	1,377	1,434	1,303	1,291	1,387	1,346	1,248	1,204	1,290
Unknown/Not Reported	37	43	62	33	48	79	62	92	138	149	140
White	5,194	5,374	5,238	5,340	5,400	5,858	5,663	5,555	5,609	5,417	5,155
Domestic Total	6,479	6,758	6,677	6,807	6,751	7,228	7,112	6,993	6,995	6,770	6,585
International	95	115	133	142	154	184	202	263	378	608	675
Total	6,574	6,873	6,810	6,949	6,905	7,412	7,314	7,256	7,373	7,378	7,260
PERCENT BY TOTAL											
African American	10.5%	10.3%	10.1%	10.2%	9.4%	8.8%	9.6%	8.8%	8.4%	7.9%	8.6%
Asian/Pacific Island	4.8%	5.8%	5.9%	6.1%	5.7%	5.2%	5.6%	6.0%	4.7%	5.1%	5.5%
Chicano/Oth Hispanic	2.9%	2.7%	3.3%	3.5%	3.1%	2.8%	3.1%	3.1%	3.1%	2.8%	3.0%
Native American	0.7%	0.7%	1.0%	0.8%	0.7%	0.6%	0.7%	0.6%	0.7%	0.5%	0.7%
Total Students of Color	19.0%	19.5%	20.2%	20.7%	18.9%	17.4%	19.0%	18.6%	16.9%	16.3%	17.8%
Unknown/Not Reported	0.6%	0.6%	0.9%	0.5%	0.7%	1.1%	0.8%	1.3%	1.9%	2.0%	1.9%
White	79.0%	78.2%	76.9%	76.8%	78.2%	79.0%	77.4%	76.6%	76.1%	73.4%	71.0%
International	1.4%	1.7%	2.0%	2.0%	2.2%	2.5%	2.8%	3.6%	5.1%	8.2%	9.3%
Total	100.0%	100.0%	100.0%	100.1%	100.0%	100.0%	100.0%	100.0%	100.0%	100.0%	100.0%
PERCENT BY DOMESTIC											
African American	10.7%	10.5%	10.3%	10.4%	9.6%	9.0%	9.9%	9.1%	8.8%	8.6%	9.5%
Asian/Pacific Island	4.9%	5.9%	6.0%	6.3%	5.8%	5.3%	5.8%	6.2%	5.0%	5.5%	6.1%
Chicano/Oth Hispanic	2.9%	2.7%	3.4%	3.6%	3.2%	2.9%	3.2%	3.3%	3.3%	3.1%	3.3%
Native American	0.8%	0.7%	1.0%	0.8%	0.7%	0.7%	0.7%	0.7%	0.7%	0.6%	0.8%
<b>Total Students of Color</b>	19.3%	19.8%	20.6%	21.1%	19.3%	17.9%	19.5%	19.2%	17.8%	17.8%	19.6%
Unknown/Not Reported	0.6%	0.6%	0.9%	0.5%	0.7%	1.1%	0.9%	1.3%	2.0%	2.2%	2.1%
White	80.2%	79.5%	78.4%	78.4%	80.0%	81.0%	79.6%	79.4%	80.2%	80.0%	78.3%
Domestic Total	100.0%	100.0%	100.0%	100.0%	100.0%	100.0%	100.0%	100.0%	100.0%	100.0%	100.0%

# TOTAL ENROLLMENT OF ETHNIC GROUPS

	1999	2000	2001	2002	2003	2004	2005	2006	2007	2008	2009*
African American	3,507	3,546	3,639	3,675	3,604	3,484	3,552	3,523	3,408	3,392	3,425
Asian/Pacific Island	1,733	1,883	2,036	2,196	2,283	2,349	2,392	2,388	2,368	2,361	2,400
Chicano/Oth Hispanic	1,073	1,081	1,178	1,220	1,246	1,266	1,317	1,360	1,309	1,337	1,355
Native American	257	261	279	298	287	294	341	310	329	325	320
Total Students of Color	6,570	6,771	7,132	7,389	7,420	7,393	7,602	7,581	7,414	7,415	7,500
Unknown/Not Reported	293	312	375	353	386	455	504	543	744	915	1,030
White	33,427	33,395	33,699	33,993	33,459	33,673	33,765	33,869	34,018	33,809	33,620
Domestic Total	40,290	40,478	41,206	41,735	41,265	41,521	41,871	41,993	42,176	42,139	42,150
International	2,748	2,888	3,021	3,202	3,277	3,315	3,295	3,527	3,869	4,509	4,950
Total	43,038	43,366	44,227	44,937	44,542	44,836	45,166	45,520	46,045	46,648	47,100
PERCENT BY TOTAL											
African American	8.1%	8.2%	8.2%	8.2%	8.1%	7.8%	7.9%	7.7%	7.4%	7.3%	7.3%
Asian/Pacific Island	4.0%	4.3%	4.6%	4.9%	5.1%	5.2%	5.3%	5.2%	5.1%	5.1%	5.1%
Chicano/Oth Hispanic	2.5%	2.5%	2.7%	2.7%	2.8%	2.8%	2.9%	3.0%	2.8%	2.9%	2.9%
Native American	0.6%	0.6%	0.6%	0.7%	0.6%	0.7%	0.8%	0.7%	0.7%	0.7%	0.7%
<b>Total Students of Color</b>	15.3%	15.6%	16.1%	16.4%	16.7%	16.5%	16.8%	16.7%	16.1%	15.9%	15.9%
Unknown/Not Reported	0.7%	0.7%	0.8%	0.8%	0.9%	1.0%	1.1%	1.2%	1.6%	2.0%	2.2%
White	77.7%	77.0%	76.2%	75.6%	75.1%	75.1%	74.8%	74.4%	73.9%	72.5%	71.4%
International	6.4%	6.7%	6.8%	7.1%	7.4%	7.4%	7.3%	7.7%	8.4%	9.7%	10.5%
Total	100.0%	100.0%	100.0%	100.0%	100.0%	100.0%	100.0%	100.0%	100.0%	100.0%	100.0%
PERCENT BY DOMESTIC											
African American	8.7%	8.8%	8.8%	8.8%	8.7%	8.4%	8.5%	8.4%	8.1%	8.0%	8.1%
Asian/Pacific Island	4.3%	4.7%	4.9%	5.3%	5.5%	5.7%	5.7%	5.7%	5.6%	5.6%	5.7%
Chicano/Oth Hispanic	2.7%	2.7%	2.9%	2.9%	3.0%	3.0%	3.1%	3.2%	3.1%	3.2%	3.2%
Native American	0.6%	0.6%	0.7%	0.7%	0.7%	0.7%	0.8%	0.7%	0.8%	0.8%	0.8%
<b>Total Students of Color</b>	16.3%	16.7%	17.3%	17.7%	18.0%	17.8%	18.2%	18.1%	17.6%	17.6%	17.8%
Unknown/Not Reported	0.7%	0.8%	0.9%	0.8%	0.9%	1.1%	1.2%	1.3%	1.8%	2.2%	2.4%
White	83.0%	82.5%	81.8%	81.4%	81.1%	81.1%	80.6%	80.7%	80.7%	80.2%	79.8%
Domestic Total	100.0%	100.0%	100.0%	100.0%	100.0%	100.0%	100.0%	100.0%	100.0%	100.0%	100.0%

## TOTAL ENROLLMENT OF ETHNIC GROUPS (WITH MSU COLLEGE OF LAW)

1999^	2000^	2001^	2002^	2003^	2004^	2005^	2006^	2007^	2008^	2009^*
3,559	3,606	3,704	3,723	3,656	3,542	3,598	3,573	3,454	3,431	3,465
1,756	1,926	2,085	2,225	2,321	2,399	2,432	2,433		18.00	2,435
1,087	1,096	1,192	1,230	1,258	1,282	1,340	1,385		150	1,376
264	265	286	303	291	300	352	323	342	337	334
6,666	6,893	7,267	7,481	7,526	7,523	7,722	7,714	7,556	7,522	7,610
306	324	385	365	396	472	514	564	780		1,147
33,983	33,965	34,334	34,655	34,295	34,574	34,636	34,597	34,775		34,299
40,955	41,182	41,986	42,501	42,217	42,569	42,872	42,875	43,111	43,045	43,056
2,779	2,888	3,021	3,255	3,333	3,361	3,337	3,579	3,928	4,567	5,005
43,734	44,070	45,007	45,756	45,550	45,930	46,209	46,454	47,039	47,612	48,061
8.1%	8.2%	8.2%	8.1%	8.0%	7.7%	7.8%	7.7%	7.3%	7.2%	7.2%
4.0%	4.4%	4.6%	4.9%	5.1%	5.2%	5.3%	5.2%	5.1%	5.0%	5.1%
2.5%	2.5%	2.6%	2.7%	2.8%	2.8%	2.9%	3.0%	2.9%	2.9%	2.9%
0.6%	0.6%	0.6%	0.7%	0.6%	0.7%	0.8%	0.7%	0.7%	0.7%	0.7%
15.2%	15.6%	16.1%	16.3%	16.5%	16.4%	16.7%	16.6%	16.1%	15.8%	15.8%
0.7%	0.7%	0.9%	0.8%	0.9%	1.0%	1.1%	1.2%	1.7%	2.1%	2.4%
77.7%	77.1%	76.3%	75.7%	75.3%	75.3%	75.0%	74.5%	73.9%	72.5%	71.4%
6.4%	6.6%	6.7%	7.1%	7.3%	7.3%	7.2%	7.7%	8.4%	9.6%	10.4%
100.0%	100.0%	100.0%	100.0%	100.0%	100.0%	100.0%	100.0%	100.0%	100.0%	100.0%
8.7%	8.8%	8.8%	8.8%	8.7%	8.3%	8.4%	8.3%	8.0%	8.0%	8.0%
4.3%	4.7%	5.0%	5.2%	5.5%	5.6%	5.7%	5.7%	5.6%	5.6%	5.7%
2.7%	2.7%	2.8%	2.9%	3.0%	3.0%	3.1%	3.2%	3.1%	3.2%	3.2%
0.6%	0.6%	0.7%	0.7%	0.7%	0.7%	0.8%	0.8%	0.8%	0.8%	0.8%
16.3%	16.7%	17.3%	17.6%	17.8%	17.7%	18.0%	18.0%	17.5%	17.5%	17.7%
0.7%	0.8%	0.9%	0.9%	0.9%	1.1%	1.2%	1.3%	1.8%	2.4%	2.7%
83.0%	82.5%	81.8%	81.5%	81.2%	81.2%	80.8%	80.7%	80.7%	80.2%	79.7%
100.0%	100.0%	100.0%	100.0%	100.0%	100.0%	100.0%	100.0%	100.0%	100.0%	100.0%
	3,559 1,756 1,087 264 6,666 306 33,983 40,955 2,779 43,734  8.1% 4.0% 2.5% 0.6% 15.2% 0.7% 77.7% 6.4% 100.0%  8.7% 4.3% 2.7% 0.6% 16.3% 0.7% 83.0%	3,559 3,606 1,756 1,926 1,087 1,096 264 265 6,666 6,893 306 324 33,983 33,965 40,955 41,182 2,779 2,888 43,734 44,070  8.1% 8.2% 4.0% 4.4% 2.5% 2.5% 0.6% 0.6% 15.2% 15.6% 0.7% 77.1% 6.4% 6.6% 100.0% 100.0%  8.7% 8.8% 4.3% 4.7% 2.7% 2.7% 0.6% 0.6% 16.3% 16.7% 0.7% 0.8% 83.0% 82.5%	3,559       3,606       3,704         1,756       1,926       2,085         1,087       1,096       1,192         264       265       286         6,666       6,893       7,267         306       324       385         33,983       33,965       34,334         40,955       41,182       41,986         2,779       2,888       3,021         43,734       44,070       45,007         8.1%       8.2%       8.2%         4.0%       4.4%       4.6%         2.5%       2.5%       2.6%         0.6%       0.6%       0.6%         15.2%       15.6%       16.1%         0.7%       0.7%       0.9%         77.7%       77.1%       76.3%         6.4%       6.6%       6.7%         100.0%       100.0%       100.0%         8.7%       8.8%       8.8%         4.3%       4.7%       5.0%         2.7%       2.7%       2.8%         0.6%       0.6%       0.7%         16.3%       16.7%       17.3%         0.7%       0.8%       0.9% <t< td=""><td>3,559       3,606       3,704       3,723         1,756       1,926       2,085       2,225         1,087       1,096       1,192       1,230         264       265       286       303         6,666       6,893       7,267       7,481         306       324       385       365         33,983       33,965       34,334       34,655         40,955       41,182       41,986       42,501         2,779       2,888       3,021       3,255         43,734       44,070       45,007       45,756         8.1%       8.2%       8.1%         4.0%       4.4%       4.6%       4.9%         2.5%       2.5%       2.6%       2.7%         0.6%       0.6%       0.6%       0.7%         15.2%       15.6%       16.1%       16.3%         0.7%       0.7%       0.9%       0.8%         77.7%       77.1%       76.3%       75.7%         6.4%       6.6%       6.7%       7.1%         100.0%       100.0%       100.0%       100.0%         8.7%       8.8%       8.8%       8.8%         4.3</td><td>3,559       3,606       3,704       3,723       3,656         1,756       1,926       2,085       2,225       2,321         1,087       1,096       1,192       1,230       1,258         264       265       286       303       291         6,666       6,893       7,267       7,481       7,526         306       324       385       365       396         33,983       33,965       34,334       34,655       34,295         40,955       41,182       41,986       42,501       42,217         2,779       2,888       3,021       3,255       3,333         43,734       44,070       45,007       45,756       45,550         8.1%       8.2%       8.1%       8.0%         4.0%       4.4%       4.6%       4.9%       5.1%         2.5%       2.5%       2.6%       2.7%       2.8%         0.6%       0.6%       0.6%       0.7%       0.6%         15.2%       15.6%       16.1%       16.3%       16.5%         0.7%       0.7%       0.9%       0.8%       0.9%         77.7%       77.1%       76.3%       75.7%       &lt;</td><td>3,559       3,606       3,704       3,723       3,656       3,542         1,756       1,926       2,085       2,225       2,321       2,399         1,087       1,096       1,192       1,230       1,258       1,282         264       265       286       303       291       300         6,666       6,893       7,267       7,481       7,526       7,523         306       324       385       365       396       472         33,983       33,965       34,334       34,655       34,295       34,574         40,955       41,182       41,986       42,501       42,217       42,569         2,779       2,888       3,021       3,255       3,333       3,361         43,734       44,070       45,007       45,756       45,550       45,930         8.1%       8.2%       8.1%       8.0%       7.7%         4.0%       4.4%       4.6%       4.9%       5.1%       5.2%         2.5%       2.5%       2.6%       2.7%       2.8%       2.8%         0.6%       0.6%       0.6%       0.7%       0.6%       0.7%         15.2%       15.6%</td><td>3,559         3,606         3,704         3,723         3,656         3,542         3,598           1,756         1,926         2,085         2,225         2,321         2,399         2,432           1,087         1,096         1,192         1,230         1,258         1,282         1,340           264         265         286         303         291         300         352           6,666         6,893         7,267         7,481         7,526         7,523         7,722           306         324         385         365         396         472         514           33,983         33,965         34,334         34,655         34,295         34,574         34,636           40,955         41,182         41,986         42,501         42,217         42,569         42,872           2,779         2,888         3,021         3,255         3,333         3,361         3,337           43,734         44,070         45,007         45,756         45,550         45,930         46,209           8.1%         8.2%         8.1%         8.0%         7.7%         7.8%           4.0%         4.4%         4.6%         4.9%</td><td>3,559         3,606         3,704         3,723         3,656         3,542         3,598         3,673           1,756         1,926         2,085         2,225         2,321         2,399         2,432         2,433           1,087         1,096         1,192         1,230         1,258         1,282         1,340         1,385           264         265         286         303         291         300         352         323           6,666         6,893         7,267         7,481         7,526         7,523         7,722         7,714           306         324         385         365         396         472         514         564           33,983         33,965         34,334         34,655         34,295         34,574         34,636         34,597           40,955         41,182         41,986         42,501         42,217         42,569         42,872         42,875           2,779         2,888         3,021         3,255         3,333         3,361         3,337         3,579           43,734         44,070         45,007         45,756         45,550         45,930         46,209         46,454           8</td><td>3,559         3,606         3,704         3,723         3,656         3,542         3,598         3,673         3,454           1,756         1,926         2,085         2,225         2,321         2,399         2,432         2,433         2,419           1,087         1,096         1,192         1,230         1,258         1,282         1,340         1,385         1,341           264         265         286         303         291         300         352         323         342           6,666         6,893         7,267         7,481         7,526         7,523         7,722         7,714         7,556           306         324         385         365         396         472         514         564         780           33,983         33,965         34,334         34,655         34,295         34,574         34,636         34,597         34,775           40,955         41,182         41,986         42,501         42,217         42,569         42,872         42,875         43,111           2,779         2,888         3,021         3,255         3,333         3,361         3,337         3,579         3,928           43,734&lt;</td><td>3,559         3,606         3,704         3,723         3,656         3,542         3,598         3,573         3,454         3,431           1,756         1,926         2,085         2,225         2,321         2,399         2,432         2,433         2,419         2,395           1,087         1,096         1,192         1,230         1,258         1,282         1,340         1,385         1,341         1,359           264         265         286         303         291         300         352         323         342         337           6,666         6,893         7,267         7,481         7,526         7,523         7,722         7,714         7,556         7,522           306         324         385         365         396         472         514         564         780         1,015           33,983         33,965         34,334         34,655         34,295         34,574         34,636         34,597         34,775         34,508           40,955         41,182         41,986         42,601         42,217         42,569         42,875         43,711         43,045           2,779         2,888         3,021         3,25</td></t<>	3,559       3,606       3,704       3,723         1,756       1,926       2,085       2,225         1,087       1,096       1,192       1,230         264       265       286       303         6,666       6,893       7,267       7,481         306       324       385       365         33,983       33,965       34,334       34,655         40,955       41,182       41,986       42,501         2,779       2,888       3,021       3,255         43,734       44,070       45,007       45,756         8.1%       8.2%       8.1%         4.0%       4.4%       4.6%       4.9%         2.5%       2.5%       2.6%       2.7%         0.6%       0.6%       0.6%       0.7%         15.2%       15.6%       16.1%       16.3%         0.7%       0.7%       0.9%       0.8%         77.7%       77.1%       76.3%       75.7%         6.4%       6.6%       6.7%       7.1%         100.0%       100.0%       100.0%       100.0%         8.7%       8.8%       8.8%       8.8%         4.3	3,559       3,606       3,704       3,723       3,656         1,756       1,926       2,085       2,225       2,321         1,087       1,096       1,192       1,230       1,258         264       265       286       303       291         6,666       6,893       7,267       7,481       7,526         306       324       385       365       396         33,983       33,965       34,334       34,655       34,295         40,955       41,182       41,986       42,501       42,217         2,779       2,888       3,021       3,255       3,333         43,734       44,070       45,007       45,756       45,550         8.1%       8.2%       8.1%       8.0%         4.0%       4.4%       4.6%       4.9%       5.1%         2.5%       2.5%       2.6%       2.7%       2.8%         0.6%       0.6%       0.6%       0.7%       0.6%         15.2%       15.6%       16.1%       16.3%       16.5%         0.7%       0.7%       0.9%       0.8%       0.9%         77.7%       77.1%       76.3%       75.7%       <	3,559       3,606       3,704       3,723       3,656       3,542         1,756       1,926       2,085       2,225       2,321       2,399         1,087       1,096       1,192       1,230       1,258       1,282         264       265       286       303       291       300         6,666       6,893       7,267       7,481       7,526       7,523         306       324       385       365       396       472         33,983       33,965       34,334       34,655       34,295       34,574         40,955       41,182       41,986       42,501       42,217       42,569         2,779       2,888       3,021       3,255       3,333       3,361         43,734       44,070       45,007       45,756       45,550       45,930         8.1%       8.2%       8.1%       8.0%       7.7%         4.0%       4.4%       4.6%       4.9%       5.1%       5.2%         2.5%       2.5%       2.6%       2.7%       2.8%       2.8%         0.6%       0.6%       0.6%       0.7%       0.6%       0.7%         15.2%       15.6%	3,559         3,606         3,704         3,723         3,656         3,542         3,598           1,756         1,926         2,085         2,225         2,321         2,399         2,432           1,087         1,096         1,192         1,230         1,258         1,282         1,340           264         265         286         303         291         300         352           6,666         6,893         7,267         7,481         7,526         7,523         7,722           306         324         385         365         396         472         514           33,983         33,965         34,334         34,655         34,295         34,574         34,636           40,955         41,182         41,986         42,501         42,217         42,569         42,872           2,779         2,888         3,021         3,255         3,333         3,361         3,337           43,734         44,070         45,007         45,756         45,550         45,930         46,209           8.1%         8.2%         8.1%         8.0%         7.7%         7.8%           4.0%         4.4%         4.6%         4.9%	3,559         3,606         3,704         3,723         3,656         3,542         3,598         3,673           1,756         1,926         2,085         2,225         2,321         2,399         2,432         2,433           1,087         1,096         1,192         1,230         1,258         1,282         1,340         1,385           264         265         286         303         291         300         352         323           6,666         6,893         7,267         7,481         7,526         7,523         7,722         7,714           306         324         385         365         396         472         514         564           33,983         33,965         34,334         34,655         34,295         34,574         34,636         34,597           40,955         41,182         41,986         42,501         42,217         42,569         42,872         42,875           2,779         2,888         3,021         3,255         3,333         3,361         3,337         3,579           43,734         44,070         45,007         45,756         45,550         45,930         46,209         46,454           8	3,559         3,606         3,704         3,723         3,656         3,542         3,598         3,673         3,454           1,756         1,926         2,085         2,225         2,321         2,399         2,432         2,433         2,419           1,087         1,096         1,192         1,230         1,258         1,282         1,340         1,385         1,341           264         265         286         303         291         300         352         323         342           6,666         6,893         7,267         7,481         7,526         7,523         7,722         7,714         7,556           306         324         385         365         396         472         514         564         780           33,983         33,965         34,334         34,655         34,295         34,574         34,636         34,597         34,775           40,955         41,182         41,986         42,501         42,217         42,569         42,872         42,875         43,111           2,779         2,888         3,021         3,255         3,333         3,361         3,337         3,579         3,928           43,734<	3,559         3,606         3,704         3,723         3,656         3,542         3,598         3,573         3,454         3,431           1,756         1,926         2,085         2,225         2,321         2,399         2,432         2,433         2,419         2,395           1,087         1,096         1,192         1,230         1,258         1,282         1,340         1,385         1,341         1,359           264         265         286         303         291         300         352         323         342         337           6,666         6,893         7,267         7,481         7,526         7,523         7,722         7,714         7,556         7,522           306         324         385         365         396         472         514         564         780         1,015           33,983         33,965         34,334         34,655         34,295         34,574         34,636         34,597         34,775         34,508           40,955         41,182         41,986         42,601         42,217         42,569         42,875         43,711         43,045           2,779         2,888         3,021         3,25

\*Preliminary

^Includes MSU College of Law

21

## **ENROLLMENT MIX**

	Fall										
Levels	1999	2000	2001	2002	2003	2004	2005	2006	2007	2008	2009*
Undergraduate	33,966	34,342	34,874	35,197	34,853	35,408	35,678	35,821	36,072	36,337	36,400
%	78.9%	79.2%	78.9%	78.3%	78.2%	79.0%	79.0%	78.7%	78.3%	77.9%	77.3%
Graduate	7,732	7,657	7,975	8,349	8,309	8,040	7,996	8,099	8,265	8,489	8,710
%	18.0%	17.7%	18.0%	18.6%	18.7%	17.9%	17.7%	17.8%	17.9%	18.2%	18.5%
Graduate											
Professional	1,340	1,367	1,378	1,391	1,380	1,388	1,492	1,600	1,708	1,822	1,990
%	3.1%	3.1%	3.1%	3.1%	3.1%	3.1%	3.3%	3.5%	3.7%	3.9%	4.2%
Total	43,038	43,366	44,227	44,937	44,542	44,836	45,166	45,520	46,045	46,648	47,100

# ENROLLMENT MIX (WITH MSU COLLEGE OF LAW)

Undergraduate	33,966	34,342	34,874	35,197	34,853	35,408	35,678	35,821	36,072	36,337	36,400
%	77.7%	77.9%	77.5%	76.9%	76.5%	77.1%	77.2%	77.1%	76.7%	76.3%	75.7%
Graduate	7,732	7,657	7,975	8,349	8,309	8,040	7,996	8,099	8,265	8,489	8,710
%	17.7%	17.4%	17.7%	18.2%	18.2%	17.5%	17.3%	17.4%	17.6%	17.8%	18.1%
Graduate											
Professional	2,036	2,071	2,158	2,210	2,388	2,482	2,535	2,534	2,702	2,786	2,951
%	4.7%	3.1%	4.8%	4.8%	5.2%	5.4%	5.5%	5.5%	5.7%	5.9%	6.1%
	40.704	44.070	45.007	45 750	45 EE0	4E 020	46 200	AG AEA	47 N20	<i>1</i> 7 612	48 OS4
Total	43,734	44,070	45,007	45,756	45,550	45,930	46,209	40,454	47,039	47,012	40,001

## MSU College of Law Full Time Applications, Admits, Enrollments and Entering Class Profile

Full Time:	Fall 2000	Fall 2001	Fall 2002	Fall 2003	Fall 2004	Fall 2005	Fall 2006	Fall 2007	Fall 2008	Fall 2009*
Applications	922	1,043	1,434	2,016	2,151	2,473	2,492	1,622	1,686	2,547
Admits	541	631	766	854	757	876	1,002	678	883	1,214
Matriculants	176	200	250	294	243	197	190	193	232	264
Mean GPA	3.12	3.09	3.16	3.19	3.31	3.30	3.36	3.45	3.43	3.37
75% GPA	3.42	3.41	3.51	3.48	3.58	3.66	3.67	3.64	3.65	3.61
25% GPA	2.83	2.87	2.91	2.94	3.08	3.04	3.05	3.21	3.16	3.08
Mean LSAT	152	152	154	156	157	157	157	158	156	156
75% LSAT	156	157	158	159	159	161	160	161	159	159
25% LSAT	148	147	150	152	154	155	155	155	154	153

## MSU College of Law Part Time Applications, Admits, Enrollments and Entering Class Profile

	Fall									
Part Time:	2000	2001	2002	2003	2004	2004	2006	2007	2008	2009*
Applications	152	157	155	242	249	268	255	315	313	189
Admits	80	89	89	142	142	134	139	251	226	52
Matriculants	51	50	46	82	89	83	79	200	84	24
Mean GPA	3.03	2.98	3.14	3.14	3.18	3.30	3.26	3.13	3.15	3.06
75% GPA	3.23	3.39	3.44	3.50	3.54	3.56	3.53	3.39	3.28	3.56
25% GPA	2.69	2.58	2.92	2.89	2.95	3.07	3.07	2.91	2.87	2.73
Mean LSAT	153	151	153	152	152	152	151	151	150	149
75% LSAT	156	156	157	153	155	153	154	153	153	154
25% LSAT	148	147	149	149	149	150	149	149	149	145

## MSU College of Law Total Enrollments

	Fall									
	2000	2001	2002	2003	2004	2005	2006	2007	2008	2009*
Juris Doctor										
Full Time	543	596	660	798	873	824	725	684	808	895
Part Time	161	184	159	210	221	219	209	310	156	66
Master of Laws				6	9	6	5	4	3	8
Master of Jurisprudence						2	2	1	0	0
JD/Bachelor of Laws				6	3	19	13	13	7	8



September 3, 2009

**MEMORANDUM** 

TO: Trustee Policy Committee

FROM: Kim A. Wilcox, Provost

SUBJECT: Fall Welcome 2009

As you know, Dean Estry has revised the first year experience for our students beginning with their admission to the University and continuing throughout their freshman year. A key aspect of those changes is a reworking of the Fall Welcome. Attached is a comprehensive schedule of activities and services for this year. Two MSU websites provide further information:

http://orientation.msu.edu/index.html (Academic Orientation) http://www.fallwelcome.msu.edu/ (Fall Welcome)

Dean Estry will be available at the Friday, October 11, Board of Trustees meeting to discuss this topic and answer any questions you may have.

c: President Simon
Secretary Beekman
Vice President Poston
Vice President Noto
Vice President June
Associate Provost and Dean Estry



OFFICE OF THE
PROVOST

Michigan State University
Administration Building
East Lansing, Michigan

FAX: 517/355-9601

48824-1046

### 2009 Fall Welcome

TIME

AY ل

Wednesday	All day	Begin New international students move-in	Peter Briggs
8/19/09			Amber Arashiro
Sun. – Fri.	All day	International Student Orientation <sup>1</sup>	Peter Briggs
8/23-28/09			Amber Arashiro
MonWed.	All day	Teaching Assistant Seminar/Orientation-Anthony Hall <sup>2</sup>	Kevin Johnston
8/24-8/26			
Saturday	10:00am-	Graduate School General Welcome & Orientation-Kellogg	Karen Klomparens
8/29/09	12:00pm	Center	
Saturday	8:00am-	Freshmen and transfers coming for late Academic	Vennie Gore
8/29/09	5:00pm	Orientation Program move into Residence Halls	Sharri Margraves
Sunday	All day	Telecom Support Staff available	517-353-5515
8/30/09			
Sunday	All day	First time freshmen move into Residence Halls	Vennie Gore
8/30/09			Sharri Margraves
Sunday	Beginning at	Late Academic Orientation Program for freshmen &	Mary Beth Heeder
8/30/09	7:00am	transfer students. Wells Hall	
Sunday	10:00 a.m. –	Registrar, Financial Aid, Admissions will be open for	Sue Waltersdorf
8/30/09	4:00 p.m.	business (see Fall 2009 Student Operations Calendar)	
Sunday	10:00 a.m. –	AIS Service Desk Open	353-4420 ext 311
ጉ/30/09	8:00 p.m.		
Junday	11:00 a.m. –	Olin Health Center Open	Glynda Moorer
8/30/09	3:00 p.m.		
Sunday	2:30pm-	First Year Student-Athlete Parent Program	Jim Pignataro
8/30/09	5:30pm		_
Sunday	~7:00 pm -	Residence Hall Meetings	Paul Goldblatt
8/30/09	9:00pm	_	
Sunday	9:00pm-	Evening activities (coordinated with Residence Life as	Denise Maybank
8/30/09	12:00am	extension of community building activities)	Tammye Coles
			•

**ACTIVITY** 

**CONTACT** 

Monday 8/31/09	All Day	Returning students move into Residence Halls	
Monday 8/31/09	9:00am- 5:00pm	Student Athlete Training & PD Workshops-Freshman at Convocation	Jim Pignataro
Monday 8/31/09	9:00 – 11am	Convocation – Breslin Center University Welcome and One Book One Community Presentation	Denise Maybank Doug Estry

Game Night at Union – bowling and billiards

Bingo at International Center

Ice Skating at Munn

 $<sup>^1</sup>$  http://www.oiss.msu.edu/documents/students/orientationschedule/fs09web.pdf  $^2$  http://tap/msu/edu/PDF/2009\_TA\_Seminar\_Overview.pdf

Monday	11:00am –	Lunch and Cultural Engagement Event at Breslin	Denise Maybank
8/31/09	12:30pm	(Cultural Engagement Committee, ISE, Study Abroad,	Doug Estry
		Colleges that may choose to participate)	
Monday √31/09	1:00-5:00	Athlete Physicals	Jim Pignataro
Monday	1:00pm-	OPTIONS:	
8/31/09	Dinner	Dialogue/discussions in various settings	
		Period of "Open Time"	
		<ul> <li>Unit specific community service projects (e.g. JMC see below and endnote)</li> </ul>	
		<ul> <li>Open houses of various offices, student services, and student programs</li> </ul>	
		<ul> <li>Students encouraged to use this time to deal with any lingering issues (connecting with community, billing, buying books, etc.). Is any kind of placement testing still needed?</li> </ul>	
		Selected Engagement Sessions-see Fall Welcome website for details:	Tammye Coles
Manday	1,00000	http://www.fallwelcome.msu.edu/	With Calada
Monday 8/31/09	1:00pm- 3:00pm	Writing Placement Essay 113 Bessey	Kitty Geissler
Monday	1:00pm-	Lyman Briggs College Engagement Session	Jonelle Golding
3/31/09	3:00pm	Lyman briggs college Engagement Session	Johene Golding
Monday	Afternoon	James Madison College Service Project (Jeff Judge – see	Jeff Judge
/31/09		endnote)	301134480
Monday 8/31/09	Dinner	Students eat in residence hall dining facilities	
Monday 8/31/09	4:00 pm – 6:15 pm	Welcome Orientation Workshop-Resource Center for Persons with Disabilities (Dinner Included) 316 Bessey Optional time for activities by other academic support programs	Mike Hudson
Monday	7:00 pm –	U-Fest	Denise Maybank
3/31/09	10:00pm		Tammye Coles
Monday 8/31/09	8:00pm – 12 midnight	Moonlight Madness	Denise Maybank Tammye Coles
Tuesday	8:00am-	Student Athlete Training & PD Workshops-Freshman at	Jim Pignataro
9/1/09	5:00pm	College Colloquia	Jilli Fignatato
Tuesday	9:00 -	College Colloquia (Need specific locations for each)	
9/1/09	11:30 a.m.		
Гuesday	9:00 am –	Engineering Colloquium Conference	Tom Wolff
9/1/09	2:45 pm	Engineering Building	Carmellia Davis-King
Tuesday	10:00am-	Office of Supportive Services Welcome Day	Aurles Wiggins
9/1/09	12:00pm	Wells B108	
uesday	11:30 -	Lunch (Can be considered as part of College Colloquium or residence hall dining facilities – need to check)	
9/1/09	1:00 p.m.	I recidence hall dining facilities — head to check	

9/1/09	p.m.	Erickson Hall Kiva	
Tuesday	1:00 - 3:00	GSA/LBGTA Fall welcome Event (New and Returning	Brent Bilodeau
9/1/09	p.m.	Students)	
		Room 6 Student Services	
. uesday	1:00 - 4:00	Athletes Personal Development Workshops	Jim Pignataro
9/1/09	p.m.	, , , , , , , , , , , , , , , , , , , ,	J
Tuesday	Afternoon	OPTIONS:	
9/1/09		Period of "Open Time"	
		Community service projects (see endnote)	
		Optional time for open houses of various offices,	
		student services, and student programs	
		Students encouraged to use this time to deal with	
		any lingering issues (connecting with community,	
		billing, buying books, etc.).	
		Selected Engagement Sessions-see Fall Welcome	Tammye Coles
		website for details:	
		http://www.fallwelcome.msu.edu/	
 Tuesday	Afternoon	James Madison College First-Year Book Discussion	Jeff Judge
9/1/09			J
Tuesday	3:30-5:00	Honors College Convocation	Melissa Baumann
9/1/09	p.m.	Pasant Theater	
Tuesday	3:30-5:00	Academic Scholars Welcome	Melissa Baumann
9/1/09	p.m.	North Kedzie N101	
Tuesday <sup>3</sup>	4:30 p.m-	"Spartan Spectacular" (name TBD) – Fall Welcome Cookout,	Denise Maybank
9/1/09	10pm	Outdoor Concert, Sparticipation, Spartan Spirit, Fireworks	Tammye Coles
9/1/09			

Wednesday		Classes Begin – ATTEND MONDAY CLASS SCHEDULE ON	
9/2/09		WEDNESDAY	
Wednesday	7:00-8:00	8 <sup>th</sup> Annual Athletics Welcome Back Picnic	Jim Pignataro
9/2/09	p.m.		
Wednesday	10:00pm	Residence Hall Floor Meetings for New & Returning	Paul Goldblatt
9/2/09		Students	
Thursday	TBD	Greek BBQ	Tammye Coles
9/3/09			
Wed-Fri		Transition Programming	
9/2-9/4			
First		Transition Programming	
Semester			

<sup>&</sup>lt;sup>3</sup> The student transition is conceived as a series of interconnected events, not just the two days of Fall Welcome. Therefore, other events deemed essential have not been eliminated but are being considered for alternate times throughout the semester.

#### PUBLISHING CONTRACT TERM SHEET

**Party:** Dr. Ionel Ciugulea and Dr. Richard Triemer

**Project Description:** Provision to the MSU Press of the manuscript for a book

tentatively titled *Color Atlas of the Photosynthetic Euglenoids*. The manuscript is expected to consist of approximately 180 pages and 120 full color plates.

**Term:** Up to one year, with manuscript delivery expected in 2009.

**Contractual Terms:** MSU Press standard publishing terms and conditions apply.

Dr. Ciugulea and Dr. Triemer will each receive 1.5% of net revenues from net copies sold of all editions, plus ten free copies of each volume of each edition, plus the right to purchase for personal use on a non-returnable basis additional copies at a 40% discount from the retail rate, plus 25% of all net revenues actually received by the MSU Press for the exploitation or disposition of secondary or subsidiary rights in the work, such as digests, translations,

reprints, or the sale of rights.

**Services Provided:** By MSU to Dr. Ciugulea and Dr. Triemer:

Publication of the book.

By Dr. Ciugulea and Dr. Triemer to MSU: Preparation of the book manuscript.

Use of University Facilities/Personnel:

None under contemplated agreement.

**Organization Type:** Dr. Ciugulea and Dr. Triemer will be acting as individual

scholars.

**Personnel Interest:** This contract will be directly with Dr. Ciugulea and Dr.

Triemer, who will each receive the totality of their respective

contemplated remuneration.

#### PUBLISHING CONTRACT TERM SHEET

Party: Dr. Linda Kalof

**Project Description:** Provision to the MSU Press of edited manuscripts as books

in a series tentatively titled *The Animal Turn. An Interdisciplinary Examination of the Human-Animal Relationship.* The series is expected to consist of ten monographs and two volumes of collected essays, each consisting of 60-80,000 words, with illustrations, notes,

bibliography, and index.

**Term:** Up to twelve years, deriving from a minimum submission

rate of one edited manuscript for publication per year.

**Contractual Terms:** MSU Press standard publishing terms and conditions apply.

Dr. Kalof to receive 2% of net revenues from net copies sold of all editions, plus two free copies of each volume of each edition, plus the right to purchase for personal use on a non-returnable basis additional copies at a 40% discount

from the retail rate.

**Services Provided:** By MSU to Dr. Kalof:

Publication of the book series.

By Dr. Kalof to MSU:

Editing of the book series.

**Use of University Facilities/Personnel:** 

None under contemplated agreement.

**Organization Type:** Dr. Kalof will be acting as an individual scholar.

**Personnel Interest:** This contract will be directly with Dr. Kalof, who will receive

the totality of the contemplated remuneration.

### FIRST AMENDED CONTRACT TERM SHEET

**Party:** AFID Therapeutics, Inc.

**Project Description:** Use of pilot plant infrastructure and operational staff at the

MSU facility in Holland, MI for production of chemical intermediates from biomass-derived reagents, plus ancillary use of laboratory space at the facility for quality assurance,

process optimization, and related research.

**Term:** Two years, unless terminated at an earlier date at the

discretion of either party.

Contractual Terms: AFID Therapuetics, Inc. is responsible for providing all

raw materials, for the shipping of all products, and for disposal of all wastes generated. The company is responsible for complying with all applicable laws and regulations, as well as all MSU policies, and for cooperating fully with the MSU Office of Radiation, Chemical, and Biological Safety. The company assumes all risks of failed production runs not resulting from demonstrable MSU error or negligence. No intellectual property rights of either party are modified under this

agreement.

All payments specified below are by AFID Therapeutics to MSU.

Part A – Pilot Plant Production of Pre-specified Compounds via Pre-specified Synthetic Pathways

- Payment of \$45.00 per pound for production of CH<sub>2</sub>OH-CHOH-CH<sub>2</sub>-CH<sub>2</sub>OH (hereinafter "A") through September 20, 2010, and \$30.00 per pound thereafter.
- Payment of \$15.00 per pound for production of lactone (hereinafter "B") not used at the site for production of A.
- Payment of \$5.00 per pound for production of a monosaccharide sugar acetal not used at the site for production of either A or B.

### <u>Part B – Other Mutually Agreed Uses of the Pilot Plant</u>

- Payment of 152% of consulting engineer charges incurred by MSU in environmental permit analyses and/or applications.
- Payment of \$3,681 for the first day in any continuous period that one reactor in the pilot plant is actually used, plus \$1,227 for each additional day in the same continuous period.
- Payment of \$67 per person hour for pilot plant staffing during prime shift (8-5 on Monday to Friday) and \$100 per person hour for other shifts.
- For necessary process planning, infrastructure preparation, infrastructure clean-up, and post-run outcome analysis, payment of \$67 per skilled tradesperson hour, \$98 per hour for an M.S. chemical engineer, \$118 per hour for an environmental health & safety officer, and \$154 per hour for the facility Director of Operations.

### <u>Part C – Lease of Research Laboratory Space in</u> <u>Conjunction with the Foregoing Pilot Plant Usage</u>

- Laboratory space at \$30 per NASF per year. Initially, 441 square feet for \$13,230 per year.
- Office space at \$22 per NASF. Initially, 135 square feet for \$2,970 per year.
- Expansion of space occupancy at the foregoing rates to a total of 5,000 square feet by mutual consent of the parties.

Services Provided: By MSU to AFID Therapeutics, Inc.:

Pilot plant scale-up of chemical syntheses.

By AFID Therapeutics, Inc., to MSU:

None under contemplated agreement.

### Use of University Facilities/Personnel:

MSU personnel will execute the pilot plant synthesis runs in the MSU facility in Holland, MI. AFID Therapeutics will lease laboratory space in the same facility.

Organization Type: AFID Therapeutics, Inc. is an incorporated Lansing,

Michigan-based small business.

**Personnel Interest:** Dr. Rawle Hollingsworth, a Professor in the Department of

Biochemistry and Molecular Biology and the Department of Chemistry, and his immediate family own or have an option to buy an equity interest of more than 1% of the company. Dr. Hollingsworth is also an officer of AFID Therapeutics, Inc.